

MyView

MESH at camp

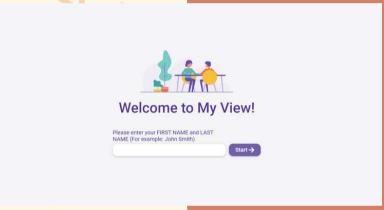
My View is screening tool empowering campers to share critical information about their mental, emotional, and social health that could impact their stay at camp.





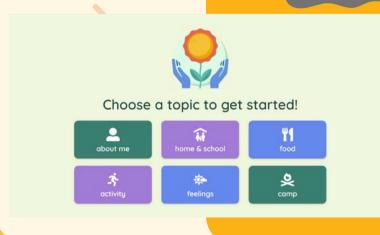
Here's what the campers see...

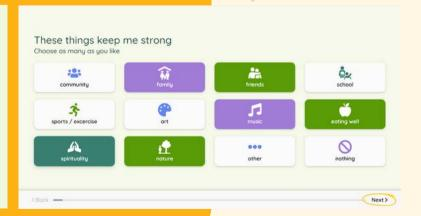
Enter first and last name, Consent

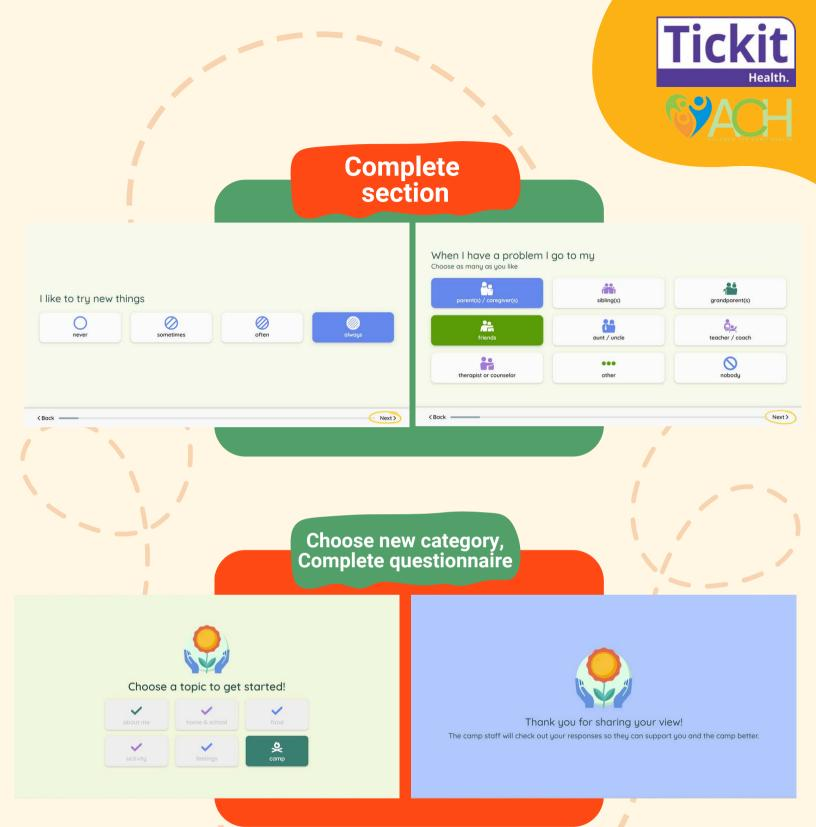




Choose question category







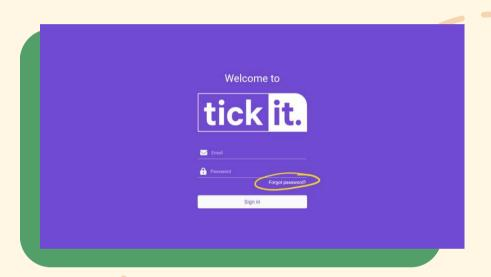
After the campers complete the survey, you can see the results on our password protected site

Access & Filter Results



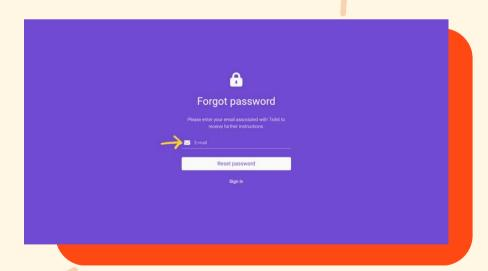
Once campers have completed the surveys, you can view their results on our password protected website.

Log into: https://us.tickitforhealth.com/dashboard/login



Can't remember your password? Click "Forgot password?"

Enter your email in the next screen and click "Reset password"



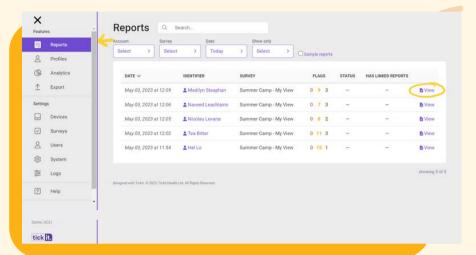
A password reset link will be sent to your email, through which you can set a new password.

Access & Filter Results



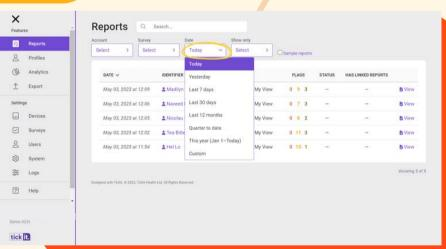


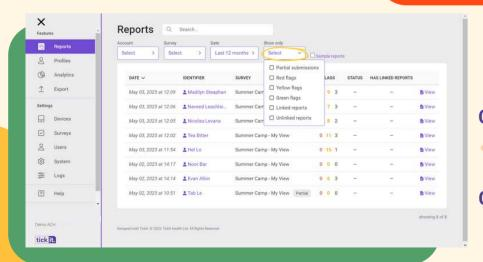
The flags help identify strengths of that camper, and risks to that camper. Here are some of the ways you can choose how to view the results...



See camper responses: Go to the "Reports" tab Click "View" to see individual responses

Filter responses by time:
Click "Today"
Choose from options





Filter responses by flags:

Click "Select"

Check "Green flags" to see strengths

Check "Yellow flags" to see

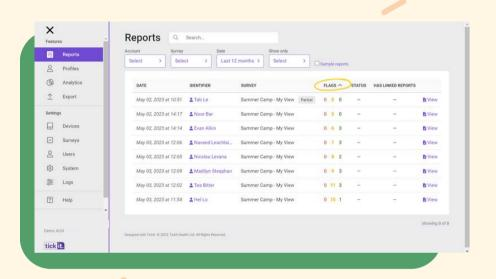
health & wellbeing risks

Check "Red flags" to see safety risks

Access & Filter Results

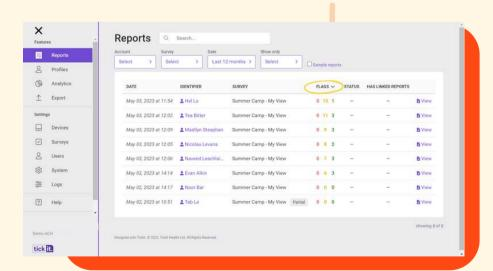


Flags are a way to quickly identify the kids in need and respond efficiently to their responses. Filter responses by ascending or descending number of flags:



Click "FLAGS" for ascending order

Click "FLAGS" again for descending order

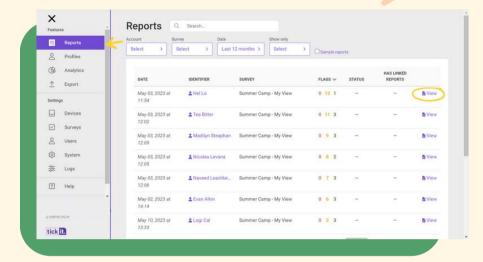


Check FAQ document for further questions!

Status

To keep track of which reports have been viewed and addressed, use the Status feature.





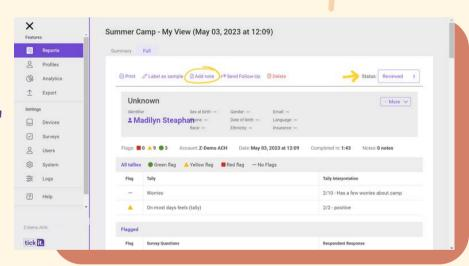
Click on the "Reports" tab

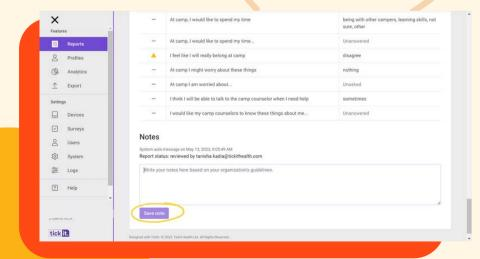
Click "View" on

whichever report you'd

like to address

Click on "Status" and choose between "Reviewed" or "Approved" Click "Add note" to make any comments on the report





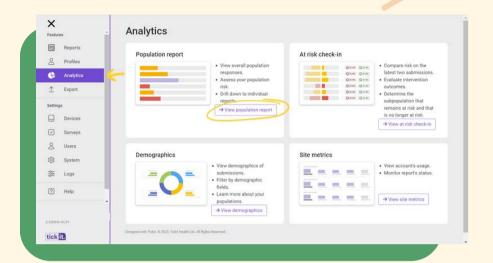
Write the note and click
"Save note"

This Status and Note can
be seen by others with
access to the results for
ease of communication

Analytics



This feature lets you see overall trends in the responses in the form of a population report

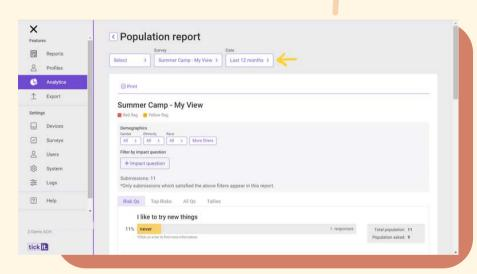


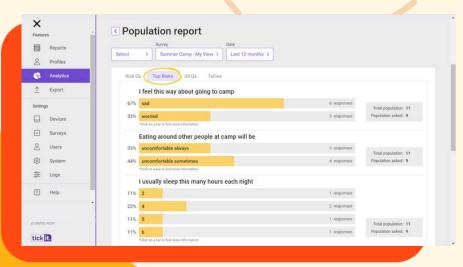
Click on the
"Analytics" tab
Click "View Population
Report"

Adjust date range of responses included in the report.

Click "Today"

Choose from options





Choose between the tabs to see different kinds of reports. "Top Risks" lets you see what the main challenges are to your campers